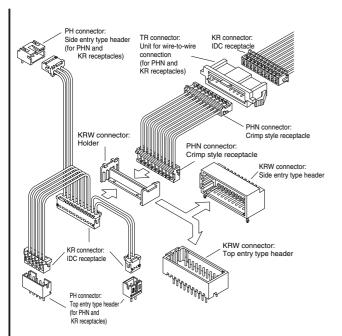


FAMILY SERIES/KRW·KR·PHN·TR CONNECTOR 2.0mm pitch/Disconnectable Insulation displacement and Crimp style connectors

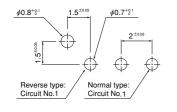


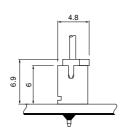
Based upon JST's field proven KR series connectors, the KR series family of connectors have been expanded to meet the requirements of high density packaging. The KRW connector allows double-row wire-to-board connection using either the KR or PHN connectors. Whilst the TR connector allows wire-to-wire connection. also using either the KR or PHN connectors.

Single-row shrouded header

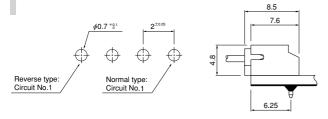
<Through-hole type(viewed from component side)>

Top entry type





Side entry type



Note: 1. Tolerances are non-cumulative: ±0.05mm for all centers. 2. Hole dimensions differ according to the type of PC board and piercing method. The dimensions above should serve as a guideline. Contact JST for details.

- Multi-IDC-harnesses are possible
- Various types of connectors
- Cost reduction
- Two types of circuit layouts

Specifications -

Item Series	KRW connector TR • TRW connector				
Curren rating	1.0 A AC,DC	(AWG #26)			
Voltage rating	100 V	AC,DC			
Temperaure rise	-25°C to +85°C (includ	ing temperature rise)			
Contact rasistance	initial $/$ 10 m Ω max. After environmental tests $/$ 20 m Ω max.				
Insulation resistance	1,000 M	MΩ min.			
Withstanding voltage	800 VA0	C/minute			
Applicable connector	KR connector, CR con	nector, PHN connector			
Applicable PC board thickness	1.6 mm	_			
Applicable panel thickness	— 0.5 mm to 2 mm				

- * Refer to "General Instruction and Notice when using Terminals and Connectors" at the end of this catalog.
- * Contact JST for details.
- * Compliant with RoHS.

Standards -

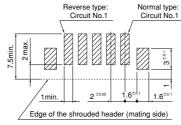
Recognized E60389

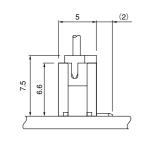
Certified LR20812

A R75087: PH. PHN connectors

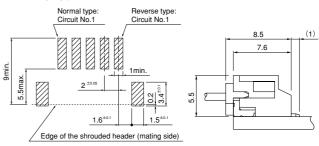
<SMTtype(viewed from soldering side)>

Top entry type





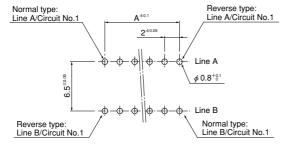
Side entry type




Note: 1. Tolerances are non-cumulative: ±0.05mm for all centers. 2. The dimensions above should serve as a guideline. Contact JST for details.

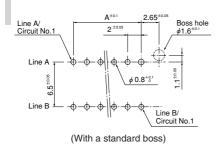
Double-row shrouded header (viewed from component side)

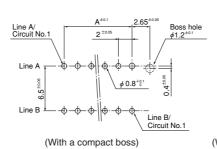
Top entry type

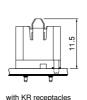




With locks





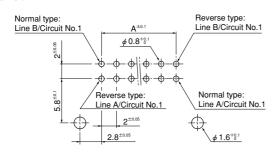


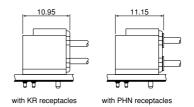


(With a standard boss)

(With a standard boss)

Side entry type

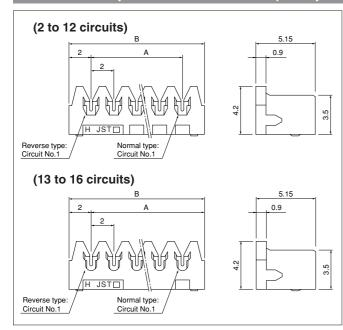




Note: 1. Tolerances are non-cumulative: ±0.05mm for all centers.

2. Hole dimensions differ according to the type of PC board and piercing method. The dimensions above should serve as a guideline. Contact JST for details.

Insulation displacement connector (Receptacle)



Circuits	Mode	Model No.			Q'ty /
Circuits	Normal type	Reverse type	Α	В	bóx
2	02KR-6H-P	02KR-6H-PC	2.0	6.0	2,000
3	03KR-6H-P	03KR-6H-PC	4.0	8.0	2,000
4	04KR-6H-P	04KR-6H-PC	6.0	10.0	2,000
5	05KR-6H-P	05KR-6H-PC	8.0	12.0	2,000
6	06KR-6H-P	06KR-6H-PC	10.0	14.0	2,000
7	07KR-6H-P	07KR-6H-PC	12.0	16.0	1,000
8	08KR-6H-P	08KR-6H-PC	14.0	18.0	1,000
9	09KR-6H-P	09KR-6H-PC	16.0	20.0	1,000
10	10KR-6H-P	10KR-6H-PC	18.0	22.0	1,000
11	11KR-6H-P	11KR-6H-PC	20.0	24.0	1,000
12	12KR-6H-P	12KR-6H-PC	22.0	26.0	1,000
13	13KR-6H-P	13KR-6H-PC	24.0	28.0	500
14	14KR-6H-P	14KR-6H-PC	26.0	30.0	500
15	15KR-6H-P	15KR-6H-PC	28.0	32.0	500
16	16KR-6H-P	16KR-6H-PC	30.0	34.0	500

Material and Finish

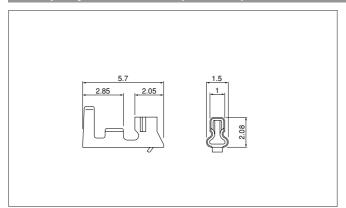
Contact: Phosphor bronze, tin-plated (reflow treatment)
Housing: 2 to 12 circuits...PA 66, UL94V-0, gray
13 to 16 circuits...Glass-filled PA 66, UL94V-0, gray

Applicable wire

UL1571, 1061(Contact JST for other UL styles.) AWG#28, #26 Conductor / 7 strands, tin-plated annealed copper Insulation O.D. / 0.9 to 1.0mm

RoHS compliance

Crimp style connector (Contact)



Model No.	Applicat	ole wire	Insulation O.D.	Q'ty /
Model No.	mm²	AWG#	(mm)	reel
SPH-002T-P0.5L	0.08~0.22	28~24	0.8~1.5	8,000

Material and Finish

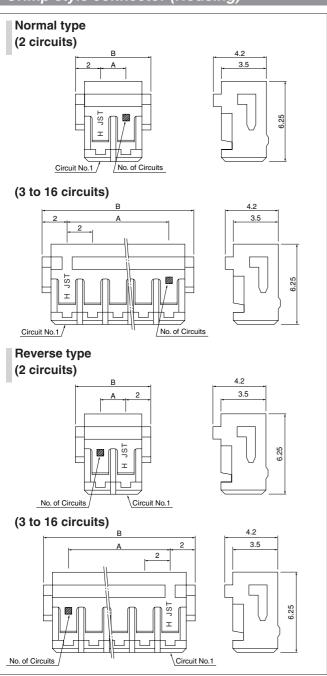
Phosphor bronze, tin-plated (reflow treatment)

RoHS compliance
Note: SPH-002T-P0.5S is also available.

Contact	Crimping		Applicator	
Contact	Contact machine		Dies	Crimp applicator with dies
ODLI COST DO SI			MK/SPH-002-05L	APLMK SPH002-05L
SPH-002T-P0.5L	AP-K2N	*MKS-SC	SC/SPH-002-05L	APLSC SPH002-05L

Note: *Strip-crimp applicator

Crimp style connector (Housing)

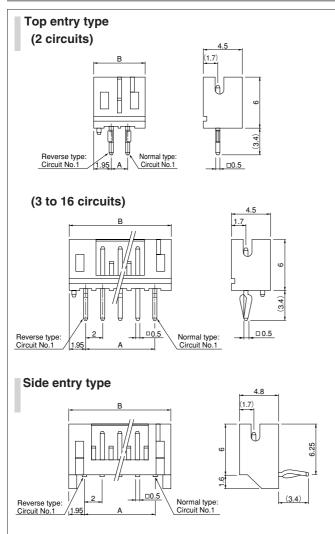


Circuits	Mode	el No.	Dimensions (mm)		Q'ty /	
Circuits	Normal type	Reverse type	Α	В	bag	
2	PHNR-02-H	PHNR-02C-H	2.0	6.0	1,000	
3	PHNR-03-H	PHNR-03C-H	4.0	8.0	1,000	
4	PHNR-04-H	PHNR-04C-H	6.0	10.0	1,000	
5	PHNR-05-H	PHNR-05C-H	8.0	12.0	1,000	
6	PHNR-06-H	PHNR-06C-H	10.0	14.0	1,000	
7	PHNR-07-H	PHNR-07C-H	12.0	16.0	1,000	
8	PHNR-08-H	PHNR-08C-H	14.0	18.0	1,000	
9	PHNR-09-H	PHNR-09C-H	16.0	20.0	1,000	
10	PHNR-10-H	PHNR-10C-H	18.0	22.0	1,000	
11	PHNR-11-H	PHNR-11C-H	20.0	24.0	1,000	
12	PHNR-12-H	PHNR-12C-H	22.0	26.0	1,000	
13	PHNR-13-H	PHNR-13C-H	24.0	28.0	1,000	
14	PHNR-14-H	PHNR-14C-H	26.0	30.0	1,000	
15	PHNR-15-H	PHNR-15C-H	28.0	32.0	1,000	
16	PHNR-16-H	PHNR-16C-H	30.0	34.0	1,000	

PA 66, UL94V-0, gray

RoHS compliance

Single-row shrouded header (Through-hole type)



0::	Normal ty	Il type Model No.		Dimensions(mm)		Q'ty / box	
Circuits	Top entry type (with boss)	Side entry type	Α	В	Top entry type (with a boss)	Side entry type	
2	B2B-PH-KBL-H	S2B-PH-KL	2.0	5.9	1,000	1,000	
3	B3B-PH-KBL-H	S3B-PH-KL	4.0	7.9	1,000	1,000	
4	B4B-PH-KBL-H	S4B-PH-KL	6.0	9.9	1,000	500	
5	B5B-PH-KBL-H	S5B-PH-KL	8.0	11.9	1,000	500	
6	B6B-PH-KBL-H	S6B-PH-KL	10.0	13.9	1,000	500	
7	B7B-PH-KBL-H	S7B-PH-KL	12.0	15.9	500	500	
8	B8B-PH-KBL-H	S8B-PH-KL	14.0	17.9	500	250	
9	B9B-PH-KBL-H	S9B-PH-KL	16.0	19.9	500	250	
10	B10B-PH-KBL-H	S10B-PH-KL	18.0	21.9	500	250	
11	B11B-PH-KBL-H	S11B-PH-KL	20.0	23.9	500	250	
12	B12B-PH-KBL-H	S12B-PH-KL	22.0	25.9	500	250	
13	B13B-PH-KBL-H	S13B-PH-KL	24.0	27.9	250	250	
14	B14B-PH-KBL-H	S14B-PH-KL	26.0	29.9	250	200	
15	B15B-PH-KBL-H	S15B-PH-KL	28.0	31.9	250	200	
16	B16B-PH-KBL-H	S16B-PH-KL	30.0	33.9	250	200	

Circuits	Reverse ty	rpe Model No.	Dimension	ons(mm)	Q'ty / box	
Circuits	Top entry type (with boss) Side entry		Α	В	Top entry type (with a boss)	Side entry type
2	B2B-PH-KBLC-H	S2B-PH-KLC-H	2.0	5.9	1,000	1,000
3	B3B-PH-KBLC-H	S3B-PH-KLC-H	4.0	7.9	1,000	1,000
4	B4B-PH-KBLC-H	S4B-PH-KLC-H	6.0	9.9	1,000	500
5	B5B-PH-KBLC-H	S5B-PH-KLC-H	8.0	11.9	1,000	500
6	B6B-PH-KBLC-H	S6B-PH-KLC-H	10.0	13.9	1,000	500
7	B7B-PH-KBLC-H	S7B-PH-KLC-H	12.0	15.9	500	500
8	B8B-PH-KBLC-H	S8B-PH-KLC-H	14.0	17.9	500	250
9	B9B-PH-KBLC-H	S9B-PH-KLC-H	16.0	19.9	500	250
10	B10B-PH-KBLC-H	S10B-PH-KLC-H	18.0	21.9	500	250
11	B11B-PH-KBLC-H	S11B-PH-KLC-H	20.0	23.9	500	250
12	B12B-PH-KBLC-H	S12B-PH-KLC-H	22.0	25.9	500	250
13	B13B-PH-KBLC-H	S13B-PH-KLC-H	24.0	27.9	250	250
14	B14B-PH-KBLC-H	S14B-PH-KLC-H	26.0	29.9	250	200
15	B15B-PH-KBLC-H	S15B-PH-KLC-H	28.0	31.9	250	200
16	B16B-PH-KBLC-H	S16B-PH-KLC-H	30.0	33.9	250	200

Material and Finish

Post: Copper alloy, copper-undercoated, tin-plated (reflow treatment) Wafer: PA 66, UL94V-0, gray

RoHS compliance This product displays (LF)(SN) on a label.

Note: 1. Top entry type headers without a bosses are also available.

2. PH connector header [B()B-PH-K-S, S()B-PH-K-S] can be also used.
() stands for circuits No.

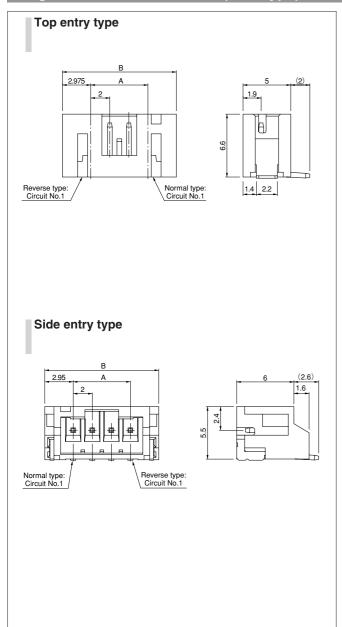
<For reference> As the color identification,

the following alphabet shall be put in the underlined part.
For availability, delivery and minimum order quantity, contact JST.

ex. B2B-PH-KBLC-<u>H</u>

H...gray S...white Y...yellow R...red N...brown K...black (blank)...gray (normal side entry type only)

Single-row shrouded header (SMT type)



	Normal type Model No.		Dime	04. /		
Circuits			Α	В		Q'ty / reel
	Top entry type	Side entry type	A	Top entry type	Side entry type	reer
2	B2B-PH-SM4-TB	S2B-PH-SM4-TB	2.0	7.95	7.9	1,000
3	B3B-PH-SM4-TB	S3B-PH-SM4-TB	4.0	9.95	9.9	1,000
4	B4B-PH-SM4-TB	S4B-PH-SM4-TB	6.0	11.95	11.9	1,000
5	B5B-PH-SM4-TB	S5B-PH-SM4-TB	8.0	13.95	13.9	1,000
6	B6B-PH-SM4-TB	S6B-PH-SM4-TB	10.0	15.95	15.9	1,000
7	B7B-PH-SM4-TB	S7B-PH-SM4-TB	12.0	17.95	17.9	1,000
8	B8B-PH-SM4-TB	S8B-PH-SM4-TB	14.0	19.95	19.9	1,000
9	B9B-PH-SM4-TB	S9B-PH-SM4-TB	16.0	21.95	21.9	1,000
10	B10B-PH-SM4-TB	S10B-PH-SM4-TB	18.0	23.95	23.9	1,000
11	B11B-PH-SM4-TB	S11B-PH-SM4-TB	20.0	25.95	25.9	1,000
12	B12B-PH-SM4-TB	S12B-PH-SM4-TB	22.0	27.95	27.9	1,000
13	B13B-PH-SM4-TB	S13B-PH-SM4-TB	24.0	29.95	29.9	1,000
14	B14B-PH-SM4-TB	S14B-PH-SM4-TB	26.0	31.95	31.9	1,000
15	B15B-PH-SM4-TB	S15B-PH-SM4-TB	28.0	33.95	33.9	1,000
16	B16B-PH-SM4-TB	_	30.0	35.95	-	1,000

Material and Finish

Post: Copper alloy, copper-undercoated, tin-plated (reflow treatment) Wafer: PA 6T, UL94V-0, natural (ivory) Solder tab: Brass, copper-undercoated, tin-plated (reflow treatment)

RoHS compliance This product displays (LF)(SN) on a label. Note: Top entry type headers with suction tape are also available.

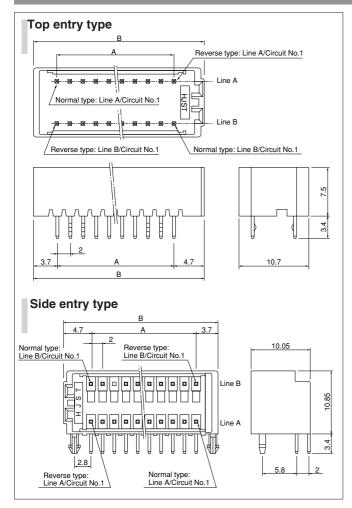
Circuits	Reverse typ	Reverse type Model No.		ons (mm)		
Circuits	Top entry type	Side entry type	Α	В	reel	
2	B2B-PH-SM4C-TB	S2B-PH-SM4C-TB	2.0	7.9	1,000	
3	B3B-PH-SM4C-TB	S3B-PH-SM4C-TB	4.0	9.9	1,000	
4	B4B-PH-SM4C-TB	S4B-PH-SM4C-TB	6.0	11.9	1,000	
5	B5B-PH-SM4C-TB	S5B-PH-SM4C-TB	8.0	13.9	1,000	
6	B6B-PH-SM4C-TB	S6B-PH-SM4C-TB	10.0	15.9	1,000	
7	B7B-PH-SM4C-TB	S7B-PH-SM4C-TB	12.0	17.9	1,000	
8	B8B-PH-SM4C-TB	S8B-PH-SM4C-TB	14.0	19.9	1,000	
9	B9B-PH-SM4C-TB	S9B-PH-SM4C-TB	16.0	21.9	1,000	
10	B10B-PH-SM4C-TB	S10B-PH-SM4C-TB	18.0	23.9	1,000	
11	B11B-PH-SM4C-TB	S11B-PH-SM4C-TB	20.0	25.9	1,000	
12	B12B-PH-SM4C-TB	S12B-PH-SM4C-TB	22.0	27.9	1,000	
13	B13B-PH-SM4C-TB	S13B-PH-SM4C-TB	24.0	29.9	1,000	
14	B14B-PH-SM4C-TB	S14B-PH-SM4C-TB	26.0	31.9	1,000	
15	B15B-PH-SM4C-TB	S15B-PH-SM4C-TB	28.0	33.9	1,000	
16	B16B-PH-SM4C-TB		30.0	35.9	1,000	

Material and Finish

Post: Copper alloy, copper-undercoated, tin-plated (reflow treatment) Wafer: PA 6T, UL94V-0, natural (ivory) Solder tab: Brass, copper-undercoated, tin-plated (reflow treatment)

RoHS compliance This product displays (LF)(SN) on a label.

Double-row shrouded Header



	Model No.					nsions	Q'ty / box	
Circuits	Norma	al type	Revers	se type	(m	ım)	Qty.	DOX
	Top entry type	Side entry type	Top entry type	Side entry type	Α	В	Top entry type	Side entry type
16	B16B-KRWHK	S16B-KRWHS	B16B-KRWHK-C	S16B-KRWHS-C	14.0	22.4	320	280
18	B18B-KRWHK	S18B-KRWHS	B18B-KRWHK-C	S18B-KRWHS-C	16.0	24.4	288	252
20	B20B-KRWHK	S20B-KRWHS	B20B-KRWHK-C	S20B-KRWHS-C	18.0	26.4	256	224
22	B22B-KRWHK	S22B-KRWHS	B22B-KRWHK-C	S22B-KRWHS-C	20.0	28.4	224	196
24	B24B-KRWHK	_	B24B-KRWHK-C	_	22.0	30.4	224	196
26	B26B-KRWHK	S26B-KRWHS	B26B-KRWHK-C	S26B-KRWHS-C	24.0	32.4	192	168
28	B28B-KRWHK	S28B-KRWHS	B28B-KRWHK-C	S28B-KRWHS-C	26.0	34.4	192	168
30	B30B-KRWHK	S30B-KRWHS	B30B-KRWHK-C	S30B-KRWHS-C	28.0	36.4	192	168
32	B32B-KRWHK	S32B-KRWHS	B32B-KRWHK-C	S32B-KRWHS-C	30.0	38.4	160	140

Material and Finish

Post: Copper alloy, copper-undercoated, tin-plated (reflow treatment) Wafer: PA 66, UL94V-0, gray

RoHS compliance This product displays (LF)(SN) on a label. Note:1. Top entry type headers with bosses or without clinched tails are also available

2. The products listed above are supplied packed in tray.

<For reference> As the color identification,

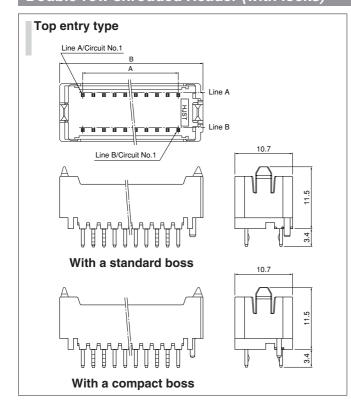
the following alphabet shall be put in the underlined part.

For availability, delivery and minimum order quantity, contact JST.

B10B-KRWHK-()

M...green H...gray N...brown

Double-row shrouded Header (with locks)



Circuits	Model No. Top entry type		Dimensions (mm)		Q'ty /	
	Without bosses	With a standard boss	With a compact boss	Α	В	DOX
10	B10B-KRWHK-F1	B10B-KRWHK-F1-1	B10B-KRWHK-F1-1D	8.0	17.0	364
12	B12B-KRWHK-F1	B12B-KRWHK-F1-1	B12B-KRWHK-F1-1D	10.0	19.0	308
14	B14B-KRWHK-F1	B14B-KRWHK-F1-1	B14B-KRWHK-F1-1D	12.0	21.0	280
16	B16B-KRWHK-F1	B16B-KRWHK-F1-1	B16B-KRWHK-F1-1D	14.0	23.0	252
18	B18B-KRWHK-F1	B18B-KRWHK-F1-1	B18B-KRWHK-F1-1D	16.0	25.0	252
20	B20B-KRWHK-F1	B20B-KRWHK-F1-1	B20B-KRWHK-F1-1D	18.0	27.0	224
22	B22B-KRWHK-F1	B22B-KRWHK-F1-1	B22B-KRWHK-F1-1D	20.0	29.0	196
24	B24B-KRWHK-F1	B24B-KRWHK-F1-1	B24B-KRWHK-F1-1D	22.0	31.0	196
26	B26B-KRWHK-F1	B26B-KRWHK-F1-1	B26B-KRWHK-F1-1D	24.0	33.0	168
28	B28B-KRWHK-F1	B28B-KRWHK-F1-1	B28B-KRWHK-F1-1D	26.0	35.0	168
30	B30B-KRWHK-F1	B30B-KRWHK-F1-1	B30B-KRWHK-F1-1D	28.0	37.0	168
32	B32B-KRWHK-F1	B32B-KRWHK-F1-1	B32B-KRWHK-F1-1D	30.0	39.0	140

Material and Finish

Post: Copper alloy, copper-undercoated, tin-plated (reflow treatment) Wafer: PA 66, UL94V-0, gray

RoHS compliance This product displays (LF)(SN) on a label. Note:1. The products listed above are supplied packed in tray.

2. Not UL/CSA/TÜV approved.

3. The applicable holder is "KRWH-()()-()-1" only.

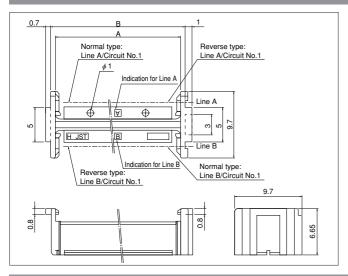
<For reference> As the color identification.

the following alphabet shall be put in the underlined part. For availability, delivery and minimum order quantity, contact JST.

ex. **B10B-KRWHK-F1-()**

H...gray Y...yellow R...red N...brown M...green K...black

KRW connector Holder



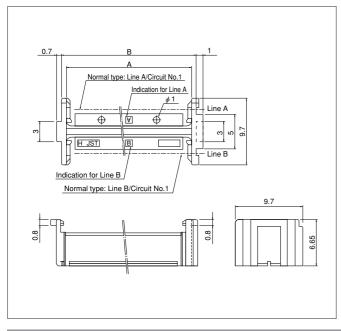
Circuita	Mode	el No.	Dimensions (imm)	
Circuits	Normal type	Reverse type	Α	В
10	KRWH-10-H	KRWH-10C-H	12.0	13.4
12	KRWH-12-H	KRWH-12C-H	14.0	15.4
14	KRWH-14-H	KRWH-14C-H	16.0	17.4
16	KRWH-16-H	KRWH-16C-H	18.0	19.4
18	KRWH-18-H	KRWH-18C-H	20.0	21.4
20	KRWH-20-H	KRWH-20C-H	22.0	23.4
22	KRWH-22-H	KRWH-22C-H	24.0	25.4
24	KRWH-24-H	KRWH-24C-H	26.0	27.4
26	KRWH-26-H	KRWH-26C-H	28.0	29.4
28	KRWH-28-H	KRWH-28C-H	30.0	31.4
30	KRWH-30-H	KRWH-30C-H	32.0	33.4
32	KRWH-32-H	KRWH-32C-H	34.0	35.4

Material

PA 66, UL94V-0, gray

RoHS compliance

KRW connector Holder (for header with locks)



Circuits	Model No.	Dimensi	Q'ty /	
		Α	В	box
10	KRWH-10-H-1	12.0	13.4	1,000
12	KRWH-12-H-1	14.0	15.4	1,000
14	KRWH-14-H-1	16.0	17.4	1,000
16	KRWH-16-H-1	18.0	19.4	1,000
18	KRWH-18-H-1	20.0	21.4	1,000
20	KRWH-20-H-1	22.0	23.4	1,000
22	KRWH-22-H-1	24.0	25.4	1,000
24	KRWH-24-H-1	26.0	27.4	1,000
26	KRWH-26-H-1	28.0	29.4	1,000
28	KRWH-28-H-1	30.0	31.4	1,000
30	KRWH-30-H-1	32.0	33.4	1,000
32	KRWH-32-H-1	34.0	35.4	1,000

Material

PA 66, UL94V-0, gray

RoHS compliance

Note:1. Not UL/CSA/TÜV approved.

2. The applicable header is "B()B-KRW()K-F1-()" only.

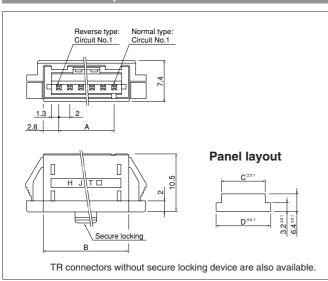
<For reference> As the color identification,

the following alphabet shall be put in the underlined part. For availability, delivery and minimum order quantity, contact JST.

ex. KRWH-10-H-1

H...gray Y...yellow R...red N...brown K...black S...natural

TR connector (Unit for wire-to-wire connection)



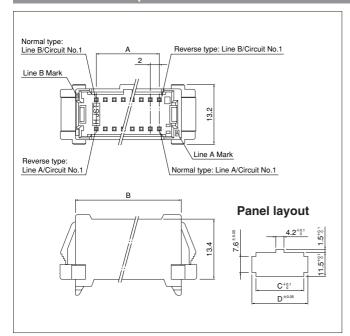
Circuits	Model No.		Dimensions (mm)				Q'ty /
	Normal type	Reverse type	Α	В	С	D	box
2	BU02P-TR-P-H	BU02P-TR-PC-H	2.0	7.6	7.9	11.6	500
3	BU03P-TR-P-H	BU03P-TR-PC-H	4.0	9.6	9.9	13.6	500
4	BU04P-TR-P-H	BU04P-TR-PC-H	6.0	11.6	11.9	15.6	500
5	BU05P-TR-P-H	BU05P-TR-PC-H	8.0	13.6	13.9	17.6	250
6	BU06P-TR-P-H	BU06P-TR-PC-H	10.0	15.6	15.9	19.6	250
7	BU07P-TR-P-H	BU07P-TR-PC-H	12.0	17.6	18.0	21.6	200
8	BU08P-TR-P-H	BU08P-TR-PC-H	14.0	19.6	20.0	23.6	250
9	BU09P-TR-P-H	BU09P-TR-PC-H	16.0	21.6	22.0	25.6	250
10	BU10P-TR-P-H	BU10P-TR-PC-H	18.0	23.6	24.0	27.6	200
11	BU11P-TR-P-H	BU11P-TR-PC-H	20.0	25.6	26.0	29.6	200
12	BU12P-TR-P-H	BU12P-TR-PC-H	22.0	27.6	28.0	31.6	200
13	BU13P-TR-P-H	BU13P-TR-PC-H	24.0	29.6	30.0	33.6	150
14	BU14P-TR-P-H	BU14P-TR-PC-H	26.0	31.6	32.0	35.6	150
15	BU15P-TR-P-H	BU15P-TR-PC-H	28.0	33.6	34.0	37.6	150
16	BU16P-TR-P-H	BU16P-TR-PC-H	30.0	35.6	36.0	39.6	150

Material and Finish

Post: Copper alloy, copper-undercoated, tin-plated (reflow treatment) Housing: PA 66, UL94V-0, gray

RoHS compliance This product displays (LF)(SN) on a label.

TRW connector (Unit for wire-to-wire connection)



Circuits	Model No.		Dimensions (mm)				Q'ty /
	Normal type	Reverse type	Α	В	С	D	box
16	BU16P-TRW-P-H	BU16P-TRW-PC-H	14.0	23.5	23.9	27.5	100
18	BU18P-TRW-P-H	BU18P-TRW-PC-H	16.0	25.5	25.9	29.5	100
20	BU20P-TRW-P-H	BU20P-TRW-PC-H	18.0	27.5	27.9	31.5	50
22	BU22P-TRW-P-H	BU22P-TRW-PC-H	20.0	29.5	29.9	33.5	50
24	BU24P-TRW-P-H	BU24P-TRW-PC-H	22.0	31.5	31.9	35.5	50
26	BU26P-TRW-P-H	BU26P-TRW-PC-H	24.0	33.5	33.9	37.5	50
28	BU28P-TRW-P-H	BU28P-TRW-PC-H	26.0	35.5	35.9	39.5	50
30	BU30P-TRW-P-H	BU30P-TRW-PC-H	28.0	37.5	37.9	41.5	50
32	BU32P-TRW-P-H	BU32P-TRW-PC-H	30.0	39.5	39.9	43.5	50

Material and Finish

Post: Copper alloy, copper-undercoated, tin-plated (reflow treatment) Housing: PA 66, UL94V-0, gray

RoHS compliance This product displays (LF)(SN) on a label.

<For reference> As the color identification, the following alphabet shall be put in the underlined part. For availability, delivery and minimum order quantity, contact JST.

ex. BU16P-TRW-P-H

H...gray Y...yellow R...red N...brown

S...natural (white) M...green