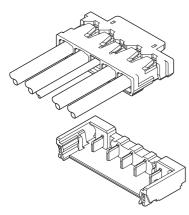


AUH CONNECTOR



Disconnectable Crimp style connectors



This AUH connector is compact and low profile type, height 1.85mm and width 5.2mm, wire-to-board connector. And also 5A in rating current was realized.

- Space saving
- Top entry but side feed type
- Combination of power supply and signal circuits
 3 circuits:

Power supply 2 circuits + Signal single circuit 5 circuits:

Power supply 4 circuits + Signal single circuit

• Connector for DC power supply (5A)

Specifications -

• Current rating: Signal circuit/1A AC, DC

Power supply circuit/5A AC, DC (AWG #22)

• Voltage rating: 30V AC, DC

• Temperature range: -25°C to +85°C

(including temperature rise in applying

electrical current)

• Contact resistance: Initial value/ 10m Ω max.

After environmental testing/ 20m Ω max.

- Insulation resistance: 100M Ω min.
- Withstanding voltage: 200V AC/ minute
- · Applicable wire:

Signal circuit; Conductor size/AWG #30 to #28

Insulation O.D./0.5 to 0.63mm

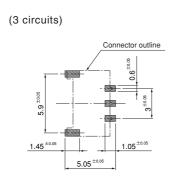
Power supply circuit; Conductor size/AWG #26 to #22 (Recommend UL3619 for AWG#22)

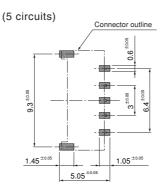
Insulation O.D./0.98 to 1.16m

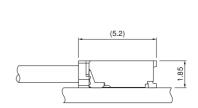
- * Refer to "General Instruction and Notice when using Terminals and Connectors" at the end of this catalog.
- * Contact JST for details.
- * Compliant with RoHS.

Standards -

Recognized E60389



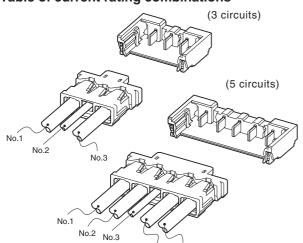




Note: 1. The above figure is the figure viewed from the connector mounting side.

2. Tolerances are non-cumulative: ±0.05mm for all centers. The dimensions above should serve as a guideline. Contact JST for details.

■ Table of current rating combinations



No.4

No.5

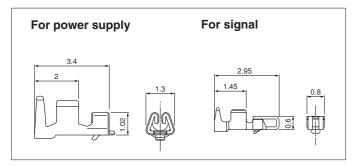
	Current unit: A						
Circuits	Power supply contact	Circuits No.					
Oircuits	Wire to be used	No.1	No.2	No.3			
	AWG#22	5	1	5			
3	AWG#24	4	1	4			
	AWG#26	3.5	1	3.5			
				NAIC #00 #00			

: Signal contact	AWG#30~#28

	Current unit: A							
Circuits	Power supply	Circuits No.						
Circuits	contact Wire to be used	No.1	No.2	No.3	No.4	No.5		
	AWG#22	5	1	1	1	5		
5		4	4	1	4	4		
	AWG#24	4	1	1	1	4		
		3.5	3.5	1	3.5	3.5		
	AWG#26	3.5	1	1	1	3.5		
		3	3	1	3	3		
				. 0:-		VAIO #00 #00		

AUH CONNECTOR

Contact



Model No.		Applicable wire		Insulation O.D.	Q'ty /
		mm ²	AWG#	(mm)	reel
Power supply	SAUH-001G-M0.2	0.13~0.33	26~22	0.98~1.16	18,000
Signal	SACH-003G-P0.2	0.05~0.08	30~28	0.5 ~0.63	30,000

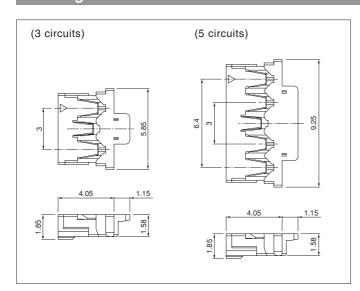
Material and Finish

Copper alloy, nickel-undercoated, selective gold-plated

RoHS compliance

Model No.	Crimping	Applicable wire		Insulation O.D.	Applicator		
Woder No.	machine	mm²	AWG#	(mm)	Crimp applicator	Dies	Crimp applicator with dies
	AP-K2N	0.13~0.21	26~24	0.98~1.11	MKS-L-10	MK/SAUH-001-02	APLMK SAUH001-02
SAUH-001G-M0.2 SACH-003G-P0.2					_	_	_
		0.33	22	0.98~1.16	MKS-L-10 MK/SAUH-001-02-K APLMK SAUH0	APLMK SAUH001-02-K	
			22	0.90 - 1.10	_		_
	0.05~0.08	30~28	0.5~0.63	MKS-L-10-3	MK/SACH-003-02	APLMK SACH003-02	
		0.03* -0.08	-0.00 30*-20	0.5* -0.05	_	_	_

Housing

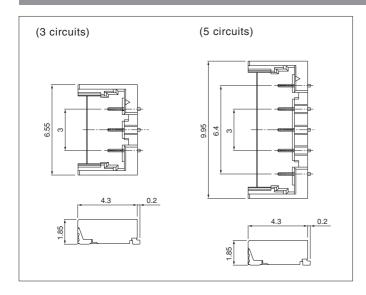


Circuits	Model No.	Q'ty / box
3	AUHR-03V-H	1,000
5	AUHR-05V-H	1,000
	Material	

PBT, UL94V-0, gray

RoHS compliance

Shrouded header



Circuits	Model No.	Q'ty / reel
3	BM03B-AUHKS-GA-TB	5,000
5	BM05B-AUHKS-GA-TB	5,000

Material and Finish

Contact: Copper alloy, nickel-undercoated, gold-plated (nickel-stripe) Housing: Heat resisting resin, UL94V-0, black Reinforcing tab: Copper alloy, copper-undercoated, tin-plated (reflow treatment)

RoHS compliance This product displays (LF)(SN) on a label.