


RC CONNECTOR

Board-in Insulation displacement connectors for 1.27mm pitch ribbon cables

2.54mm



The RC connector is a board-in type insulation displacement connector for 1.27mm pitch ribbon cables. The number of positions match the RA disconnectable connector series so that they can be used as a pair on opposite ends of a harness.

Features -

· Low profile with high-density mounting

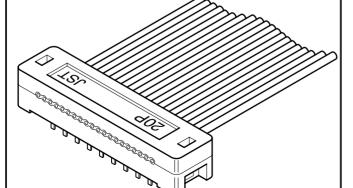
The RC board-in connector has a low profile with a mounting height of 6.8mm and a width of 6.54mm. It allows 2.54mm pitch grid wiring for high density.

• Use with an RA connector

This connector and a RA disconnectable connector can be used as a pair on opposite ends of a harness to reduce costs and mounting space.

Two kinds of plating

The contact comes in gold and tin-plated versions.



Specifications -

Current rating: 1.0A AC, DCVoltage rating: 300V AC, DC

• Temperature range: (including temperature rise in applying

electrical current) -55°C to +105°C

• Insulation resistance: 5,000M Ω min.

· Withstanding voltage: 500V AC/5 seconds

• Applicable wire: AWG #28

1.27mm pitch ribbon cable

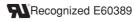
Applicable PC board thickness: 1.6mm

* Compliant with RoHS.

* Refer to "General Instruction and Notice when using Terminals and Connectors" at the end of this catalog.

* Contact JST for details.

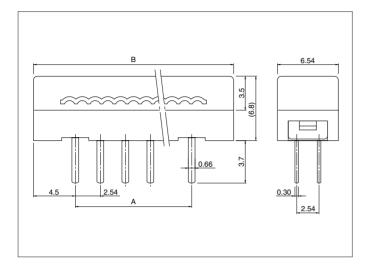
Standards -





RC CONNECTOR

Connector -



Cir- cuits	Model No.		Dimensions (mm)		
	Gold-plated version	Tin-plated version	Α	В	Q'ty / box
10	RC-D10	RC-D10-290	10.16	19.16	400
14	RC-D14	RC-D14-290	15.24	24.24	200
16	RC-D16	RC-D16-290	17.78	26.78	200
20	RC-D20	RC-D20-290	22.86	31.86	200
26	RC-D26	RC-D26-290	30.48	39.48	200
34	RC-D34	RC-D34-290	40.64	49.64	100
40	RC-D40	RC-D40-290	48.26	57.26	100
50	RC-D50	RC-D50-290	60.96	69.96	100
60	RC-D60	RC-D60-290	73.66	82.66	100

Material and Finish

Housing: Glass-filled PBT, UL94V-0, black

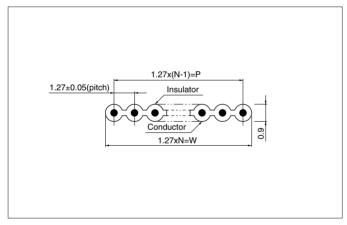
- Contact: Phosphor bronze

 Nickel-undercoated, Mating part; gold-plated
 Solder tail; tin-plated (reflow treatment)

 Copper-undercoated, tin-plated (reflow treatment)

RoHS compliance This product displays (LF)(SN) on a label.

Applicable cable



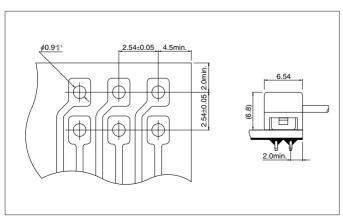
Note: N --- Number of circuits

Ribbon cables having the following specifications can be used with RC connectors. Contact JST for details.

Conductor	AWG #28 stranded wire Construction: 7/0.127mm dia. Material: Tin-plated annealed copper wire	
Conductor	AWG #28 solid wire Construction: 0.32mm dia. Material: Tin-plated annealed copper wire	
Insulator	Soft vinyl chloride	

No.of	Dimensional tolerance (mm)		
conductors(n)	Р	W	
10 to 14	±0.18	±0.3	
16 to 26	±0.28	±0.3	
34 to 60	±0.38	±0.3	

PC board layout (viewed from soldering side) and Assembly layout -



- 1. Tolerances are non-cumulative: ±0.05mm for all centers.
- 2. Hole dimensions differ according to the kind of PC board and piercing method. The dimensions above should serve as a guideline. Contact JST for details.