


DV CONNECTOR

Disconnectable Crimp style connectors



One position has a different pitch than the others. This provides the connector with polarization and prevents misinsertion.

Features -

Secure mounting

The housing look feature secures the connector with the header, ensuring that a stable connection is maintained during vibration.

• Twin-beam contacts

Each contact has two wiping areas, ensuring a stable and reliable connection.

Housing lances

The lances on the resilient housing ensure each insertion and secure locking of the contact into housing.



• Current rating: 5A AC, DC (AWG #20)

• Voltage rating: 250V AC, DC

• Temperature range: -25°C to +85°C

(including temperature rise in applying

electrical current)

• Contact resistance: Initial value/10m Ω max.

After environmental testing/20m Ω max.

• Insulation resistance: 1,000M Ω min.

• Withstanding voltage: 1,500V AC/minute

Applicable wire: AWG #24 to #20

0.22 to 0.5mm²

· Applicable PC board thickness: 1.6mm

* Compliant with RoHS.

* Temperature Range:

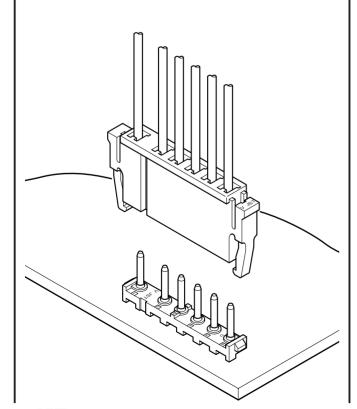
The aforementioned temperature range of this connector is described in JST Standard Product Specification.

- * Refer to "General Instruction and Notice when using Terminals and Connectors" at the end of this catalog.
- * Contact JST for details.

Standards -

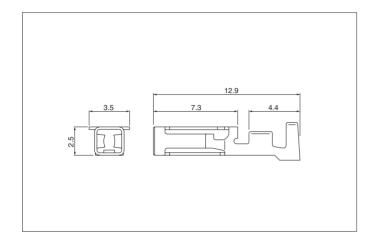
Recognized E60389

Certified LR20812



DV CONNECTOR

Contact -



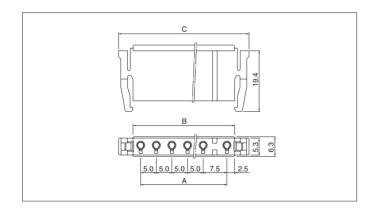
Model No.	Applicable wire			Q'ty /	
	mm²	AWG #	Insulation O.D. (mm)	reel	
SDY-01T-P1.6ASV	0.22 to 0.5	24 to 20	1.5 to 2.7	6,000	

Material and Finish

Phosphor bronze, tin-plated (reflow treatment)

RoHS compliance

Housing -



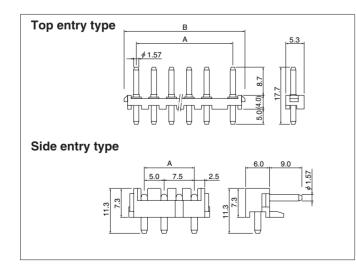
Cir- cuits Model No.	Madal No	С	Q'ty /		
	Model No.	А	В	С	bag
2	DVR-02V-S	7.5	12.5	21.7	500
3	DVR-03V-S	12.5	17.5	26.7	500
4	DVR-04V-S	17.5	22.5	31.7	500
5	DVR-05V-S	22.5	27.5	36.7	500
6	DVR-06V-S	27.5	32.5	41.7	500

Material

PA 66, UL94V-0, natural (white)

RoHS compliance

Header -



	Model No.		Dimensions (mm)		Q'ty / box	
Cir- cuits	Top entry type	Side entry type	A	В	Top entry type	Side entry type
2	B02B-DVS-L	S02B-DVS-L	7.5	12.5	500	250
3	B03B-DVS-L	S03B-DVS-L	12.5	17.5	500	250
4	B04B-DVS-L	_	17.5	22.5	250	_
5	B05B-DVS-L	_	22.5	27.5	250	_
6	B06B-DVS-L	_	27.5	32.5	200	

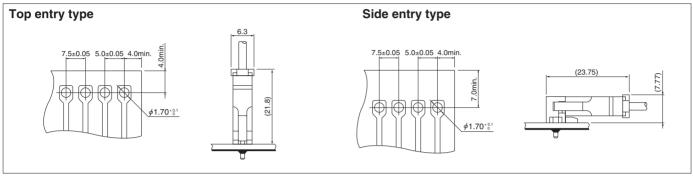
Material and Finish

Pin: Brass, nickel-undercoated, tin/copper alloy-plated Wafer: Glass-filled PBT, UL94V-0, natural (white)

RoHS compliance This product displays (LF) on a label.

DV CONNECTOR

PC board layout (viewed from soldering side) and Assembly layout -



- Note:

 1. Tolerances are non-cumulative: ±0.05mm for all centers.

 2. Hole dimensions differ according to the kind of PC board and piercing method.

 The dimensions above should serve as a guideline. Contact JST for details.

Crimping machine, Applicator-

Contact	Crimping machine	Crimp applicator	Dies	Crimp applicator with dies
SDY-01T-P1.6ASV	AP-K2N	MKS-L	MK/SDY-01-16AS	APLMK SDY01-16AS
OD: 011-11.0A3V	AI -IVEIN	_	_	_